

inspires your life



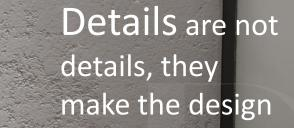
## As designers,

we work hard so that our creations inspire your life! This is our commitment

## Simplicity is the ultimate sophistication

-Leonardo da Vinci.





Duct

-Charles Eames

1

1

### Design is not just appearance. Design is how it works.

– Steve Jobs.





### Our story

As we developed the DiDuett concept, our fascination with furniture became stronger. We understand how certain products can make homes truly fascinating and welcoming. More people started to feel the same way and our community expanded.

As consumers ourselves, we know the difficulties of finding the perfect piece, even among countless options. With our experience as designers, we could easily identify quality and attention to detail. We wanted to create a brand that people could trust, both for its excellent quality and attractive appearance. We wanted to offer a range of products that people could rely on again and again.

We started to create our product line, mixing classic styles with modern ideas. In the end we carefully select the pieces we really love. DiDuett has continually grown, and we always think a lot about each product we offer. Even as design trends change, we remain true to our original goal: lovingly creating beautiful pieces and taking you along on the journey.





**Creating Beautiful Spaces** 

Alessia, an accomplished event organizer, at renowned international events, including the Laver Cup with Roger Federer and the iconic Le Mans 24-hour race. Her journey began at the world's top-ranked "EHL Hospitality Business & Hotel Management School," where she learned her hospitality skills. Alessia's passion for interior design, nurtured in Paris. Her dedication to clients' happiness and her talent for blending aesthetics with functionality make her a trusted partner in crafting beautiful homes.

### The team

Furniture: A Lifelong Journey

Hugo's connection to furniture and decoration has always been something very present in his personal and professional life. He often remember his father's store, located at 26 Rua da Conceição, Porto, where he sold furniture and oriental decorative items for 40 years. In his professional journey related to furniture manufacturing, he developed a passion for overseeing the entire process of bringing a piece of furniture to life. In this fulfilling journey, overcoming challenges and bringing joy to my clients has been the most rewarding aspect of my career.

Innovative Products and Service Excellence

Martin, a professional who began his journey at the world's renowned "EHL Hospitality Business & Hotel Management School," focusing on hospitality excellence. With a passion for innovation and branding he worked in roles at companies like Tesla and Swissnex in China. Driven by his entrepreneurial spirit, Martin founded "WowStay," a boutique apartment brand that transforms basic apartments on premium locations into Airbnb accommodations, offering unique experiences to travelers worldwide. His career reflects his commitment to innovation and creating distinctive products and services.

A Furniture Industry Expert

Miguel brings over three decades of expertise to the furniture sector, with 20 years as an Industrial Director. His journey began with technical furniture design and expanded into interior design and 3D artistry. Guided by Leonardo da Vinci's wisdom, "Simplicity is the ultimate sophistication," Miguel is driven to create elegant, timeless furniture. His career reflects his commitment to excellence in design and innovation.



### How it all happens


### **Our production**

unit is a company with more than 50 years of existence, through which 3 generations have passed. A kind of big family that we are very proud of.

The entire manufacturing process begins with the selection of high-quality raw materials and accessories, which meet all required standards.

Our experienced professionals, from various areas, meticulously carry out all manufacturing stages, based on ancestral techniques and knowledge passed down from generation to generation, always combined with the most advanced technology we have access to today.

All our pieces are customizable, which means they are produced individually, by the hands of our skilled and experienced professionals.



### How it all happens

### **Quality control**

is rigorous and meticulous, ensuring that each piece is treated as a unique work of art.

We believe that this more artisanal approach is fundamental to producing durable, high-quality and exclusive furniture, providing our customers with the best possible experience.

We are committed to providing exceptional products that meet the needs and expectations of everyone who chooses DiDuett products.





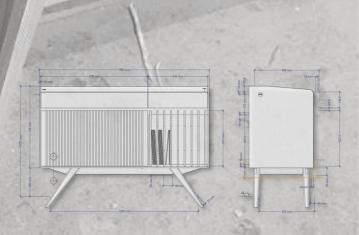


"....artisanal approach is fundamental to durable, highexclusive

## special projects

100

special projects




A

A

p

Buerr



is a collection of cabinets where the simplicity of the lines is expressed through the materials, rigorous and delicate execution.

The simple design is enhanced by the numerous details and functionality.

The collection includes elements of different dimensions always on a metallic base with feet.

Several interior organization options are available, which adapt to any need for use.

#### **PRODUCT FEATURES**

- Exterior and interior structure in veneered or lacquered MDF
- Ceramic 5.6mm polished for the tops
- Metal base in lacquered steel or polished stainless steel
- 8mm glass shelves with adjustable supports
- Hinges BLUM with soft closing
- Drawer runners BLUM with soft close
- LED's 12v continuous light (no dots)

#### **CUSTOMIZATION**

- Both the exterior and interior can be customized in terms of finishes with the range of woods and lacquers available.
- It is also possible to add extra accessories (see availability)

#### **CLEAN AND CARE**

- Clean with a dry cloth
- Do not subject to direct sun exposure
- Avoid humid environments
- use for inside only



















































































### LIBRE HIGH CABINETS RANGE




### 8MM GLASS SHELVES

### OPTIONAL


- CERAMIC ON THE TOP
- LED LIGHTING WITH
   PROXIMITY SENSOR
- STAINLESS STEEL CUP
   HOLDER
- MIRROR INSIDE

### W 94 CM | D 46 CM | H 125 CM (METALLIC BASE WITH 26 CM)









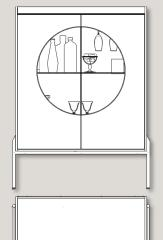
SMOKED GLASS DOORS


LIB.HC.094.046.125.30.CP



DOORS WITH ROUND GLASS

LIB.HC.094.046.125.40.CP



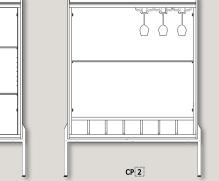


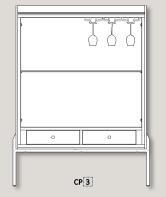
CP 1

INTERIOR COMPOSITION OPTIONS

CP1 – 2 X 8MM GLASS SHELFS

- CP2 1 X 8MM GLASS SHELF + WINE RACK
- CP3- 1X 8MM GLASS SHELF + 2 INTERIOR DRAWERS





### LIBRE HIGH CABINETS RANGE

### INTERIOR CONFIGURATION OPTIONS HIGH CABINETS 2 DOORS





### LIBRE LOW CABINETS RANGE

### LIB.SB.182.046.080.10

4 DOORS SIDEBOARD

SLATTED DOORS
 WITH BUILT-IN HANDLE

8MM GLASS SHELVES

### OPTIONAL


CERAMIC ON THE TOP

INTERIOR DRAWER

WITH CUTLERY DIVIDER

(CENTRAL COMPARTMENT)

W 182 CM | D 46 CM | H 80 CM (METALLIC BASE WITH 26 CM)



LIB.SB.138.046.080.10

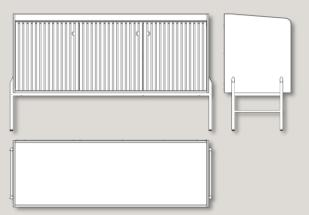
### 3 DOORS SIDEBOARD

- SLATTED DOORS
   WITH BUILT-IN HANDLE
- 8MM GLASS SHELVES

### OPTIONAL

CERAMIC ON THE TOP
 INTERIOR DRAWER
WITH CUTLERY DIVIDER
(RIGHT COMPARTMENT)

W 138 CM | D 46 CM | H 80 CM (METALLIC BASE WITH 26 CM)



### LIB.TC.141.046.066.10

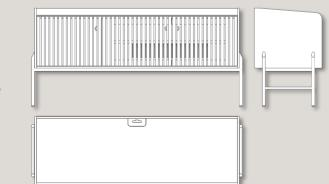
### 3 DOORS TV CABINET

- SLATTED DOORS WITH BUILT-IN HANDLE
- RIGHT-HAND ٠ COMPARTMENT WITH FIXED SHELF
- WORKTOP WITH CABLE PASSAGE FROM THE TV

### OPTIONAL

CERAMIC ON THE TOP

### W 141 CM | D 46 CM | H 66 CM (METALLIC BASE WITH 26 CM)



### 4 DOORS TV CABINET

- SLATTED DOORS WITH BUILT-IN HANDLE
- CENTRAL COMPARTMENT • WITH FIXED SHELF WORKTOP WITH CABLE
  - PASSAGE FROM THE TV

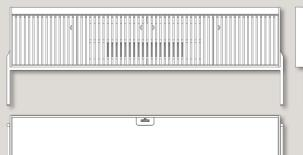
### OPTIONAL

SHELF

OPTIONAL

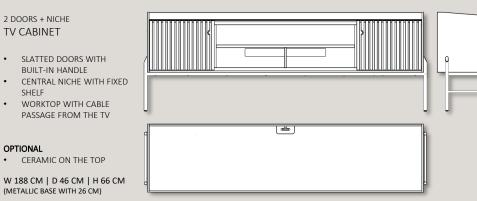
CERAMIC ON THE TOP

W 188 CM | D 46 CM | H 66 CM (METALLIC BASE WITH 26 CM)





LIB.TC.188.046.066.10



### 1 DOOR + NICHE

### TV CABINET

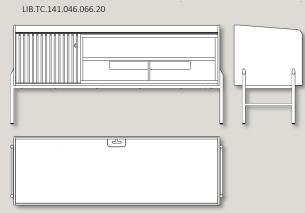
- SLATTED DOOR WITH BUILT-IN HANDLE
- **RIGHT-HAND NICHE WITH** •
- FIXED SHELF ٠ WORKTOP WITH CABLE

### PASSAGE FROM THE TV

### OPTIONAL

CERAMIC ON THE TOP

W 141 CM | D 46 CM | H 66 CM (METALLIC BASE WITH 26 CM)



### ELLY

is a collection of coffee and side tables with a central column, inspired by furniture from another era.

The exuberance of the hand-turned central column gives it a classic and elegant touch and takes us back to other times in our history.

### **PRODUCT FEATURES**

### Column

- Solid walnut wood or lacquered MDF
- Metal base in lacquered steel or polished stainless steel

### Тор

• Natural stone 20mm - Lioz marble

### CUSTOMIZATION

 In addition to the dimensions and finish presented, it is possible to manufacture in special dimensions, as well as supply with other types of natural stone, with an increased cost and under budget.

### **CLEAN AND CARE**

- Clean with a dry cloth
- Do not subject to direct sun exposure
- Avoid humid environments
- Avoid spilling liquids such as coffee or wine on tops,
- use for inside only



































ROUND

COLUMN

TOP

MDF

METAL BASE

MARBLE)

COFFEE TABLE



ELY.MC.080.080.035.10

### ELY.MC.108.055.035.10

OVAL

COLUMN

TOP

MDF

METAL BASE

 NATURAL STONE 20MM (LIOZ MARBLE)

COFFEE TABLE



ROUND SIDE TABLE

### COLUMN

- SOLID WOOD OR LACQUERED MDF
- METAL BASE

### TOP

 NATURAL STONE 20MM (LIOZ MARBLE)

W 40 CM | D 40 CM | H 47 CM



### MIMY

is a collection of side tables, inspired by a toy called yo-yo

The exuberance of its form gives it elegant touch and takes us back to other times

### PRODUCT FEATURES

### Structure

• Veneered or lacquered solid MDF

### Тор

- Ceramic 5.6mm polished built into the top
- In the same wood or lacquer color as the structure

### CUSTOMIZATION

 In addition to the dimensions and finishing presented, it is possible to manufacture in special dimensions, as well as supply other types of ceramics, at an additional cost and below budget

### **CLEAN AND CARE**

- Clean with a dry cloth
- Do not subject to direct sun exposure
- Avoid humid environments
- use for inside only













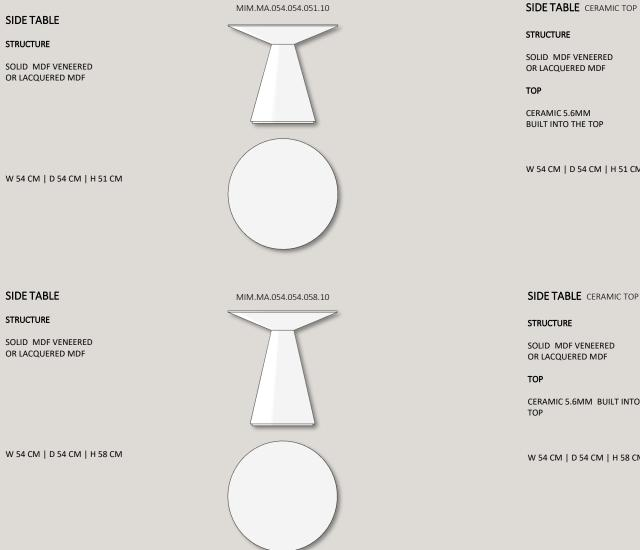












W 54 CM | D 54 CM | H 51 CM




MIM.MA.054.054.051.20

SIDE TABLE CERAMIC TOP

CERAMIC 5.6MM BUILT INTO THE

W 54 CM | D 54 CM | H 58 CM

### MIM.MA.054.054.058.20





SOLID MDF VENEERED OR LACQUERED MDF

### LIFT

Despite having a simple and somewhat minimalist design, it is a very special and unique sideboard that stands out in any space.

The elevatory interior quickly transforms it into a bar or a display of our favorite collection.

The "LIFT" electronic system allows you to lift the entire interior structure and show all the contents, whenever necessary, quickly and smoothly.

### **PRODUCT FEATURES**


- Exterior and interior structure in veneered or lacquered MDF
- Base with 4 feet in solid wood
- Metal elements in polished stainless steel 8mm glass shelves
- Electric lift system, steel structure and dual motor electronically controlled (220v electric point required)
- Led lighting with continuous light (no dots) incorporated in the columns with automatic activation by motion sensor. On-of button (hidden) allows you to turn off, increase or decrease the light intensity.

### CUSTOMIZATION

- Both the exterior and interior can be customized in terms of finishes with the range of woods and lacquers available.
- It is also possible to add extra accessories (see availability)

### CLEAN AND CARE

- Clean with a dry cloth
- Do not subject to direct sun exposure
- Avoid humid environments
- use for inside only















LIFT SYSTEM

ELECTI
OPTIONAL


•

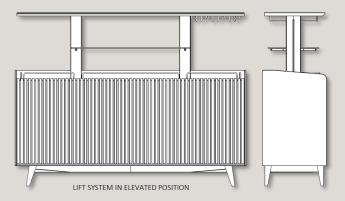
•

•

8MM GLASS SHELVE
METALLIC GUARDS
ELECTRIC LIFTING SYSTEM

LIF.SB.180.050.091.10





W 180 CM | D 50CM | H 91 | 136 CM

STAINLESS STEEL CUP HOLDER

EXTRA LONG GLASS SHELF (not compatible with cup holders)

LED LIGHTING IN THE COLUMNS WITH SENSOR

220V ELECTRIC POINT REQUIRED

(BASE WITH 16 CM)

### Donut chair

The Donut Chair is not only a stylish and comfortable seating option, but also a versatile one. It can be used in a variety of environments, from hotel lobbies, waiting rooms, offices and living rooms. Its unique design and customizable features make it perfect for any space and type of use. Whether you want to add a touch of sophistication to your office or a cozy seating option to your living room, the Donut Chair is the perfect choice.. Sitting in a Donut chair is a unique and surprising experience..

### **PRODUCT FEATURES**

- Plywood structure with steel connection elements.
- Conical feet in solid wood
- High quality foams

### **CUSTOMIZATION**

- The donut frame and seat can be upholstered in different colors and fabrics.
- The customer has the possibility to supply the fabric.
- The conical wooden feet can also be customized in terms of finish.

### **CLEAN AND CARE**

- Do not subject to direct sun exposure
- Avoid humid environments
- Always read the fabric manufacturer's instructions
- use for inside only




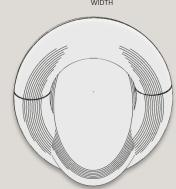




### Donut chair

DON.CR.091.097.071.10





DONUT CHAIR

OPTIONAL

• FIREPROOF FOAMS CMHR

W 90CM | D 97CM | H 35| 75 CM

Buert

INSPIRED BY NATURE

P

2

The Flying Leaves ceiling lamp is a unique piece that combines design and sustainability. Handmade from recycled PET material, from water bottle recycling, and with the metal structure made from waste metal tubes that we collect from large industries, this lamp is proof that it is possible to create beautiful and functional from recycled materials.

By choosing Flying Leaves, you are contributing to a more ecological and sustainable world. Furthermore, the possibility of customizing the lamp with different colors allows you to adapt it to your space and personal style.

With Flying Leaves, not only will you have a stylish and modern lighting piece, but you will also be doing your part to protect the environment. Join us on this mission to make the world a better place, one piece at a time

### **PRODUCT FEATURES**

- PET material obtained by recycling water bottles
- Structure made from waste metal tubes

### **CUSTOMIZATION**

- Flying leaves can be made in the various colors available in the PET color catalog.
- The metal structure is also available in various finishes, which can be combined with the PET colors.

### **CLEAN AND CARE**

- Do not subject to direct sun exposure
- use for inside only



GALLERY





KODE

F

D

GALLERY





٢

· 9-9 夏安

1100

0



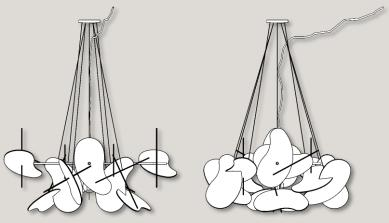


FLY.LP.125.108.063.10

### **CEILING LAMP**

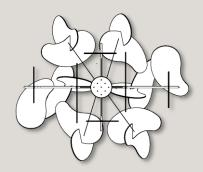
- PET LEAVES
- METAL STRUCTURE
- 2M SUSPENSION CABLES
- EASY HEIGHT ADJUSTMENT
- LAMP SOCKET E27 60W

W 125CM | D 108CM | H 63CM



WIDTH

DEEP









### Where are they used?

### on all veneered or solid components

### Lacquer



### Where are they used?

in all MDF and steel components

\*All colors shown are also available in high gloss

### Metal finishes

### Stainless steel







BRONZE 105M GLOSS POLISHED STAINLESS STEEL

### Steel and MDF







### Ceramics for tops

### polished marble





### Ceramics for tops

district series matte







### Natural stone for tops





only available for ELLY tables



### only available for flying leaves lamp

# Duerr

### What is PET?

Polyethylene terephthalate, also called PET, is the name of a type of clear, strong, lightweight and 100% recyclable plastic. Unlike other types of plastic, PET plastic is not single-use -- it is 100% recyclable, versatile, and made to be remade



Geneva, Switzerland Porto, Portugal +41 79 817 4923 info@diduett.com